

# LG LX341C Edge LED Commercial Lite Integrated HDTV





▶ 65LX341C

65" class (64.53" diagonal)

▶ 60LX341C

60" class (60.10" diagonal)

▶ 55LX341C

55" class (54.64" diagonal)

▶ 49LX341C

49" class (48.5" diagonal)

▶ 43LX341C

43" class (42.8" diagonal)





LG provides the ability to facilitate communications between businesses and their target audience. With our expanded line of affordable commercial display solutions, LG is aggressively meeting clients' demands for digital out-of-home technologies.

The LX341C is a great solution for many different application settings ranging from hospitality, restaurants, education, and beyond...You will discover new features and benefits that includes new welcome screen and welcome video options, self diagnostics via USB device, 90 degree straight edge corners, new screen sizes and more!

### FOR EFFICIENT MANAGEMENT



## USB CLONING

The USB Cloning feature allows you to simply copy the TV settings onto all TVs using a USB stick, a process that is fully automated to save time without having to set each TV one by one.





### WELCOME SCREEN

Welcome visitors with a warm greeting message that includes your business name/logo and now with a video or both





Multi IR function eliminates the remote control signal interference between TVs in multiple dwelling rooms. This system will work using the same LG TV model. (Optional 124-213-10 required)





Via the TV's RS-232C port, you can remotely control multiple TVs' power and volume settings simultaneously.



## FOR CONVENIENCE & ENTERTAINMENT



### EXTERNAL SPEAKER OUT

Enhance the entertainment experience by adding an additional speaker, visitors to listen to and control the TV audio from anywhere in your business area, including restrooms.





You can play images and videos from and record TV programs to external storage





The estimated annual energy cost determined in accordance with 16 CFR Part 305.5 for models 65LX341C, 60LX341C, 55LX341C, 49LX341C and 43LX341C are \$15, \$14, \$12, \$10 and \$TBD respectively.

"Your energy cost depends on your utility rates and use. The estimated cost is based on 11 cents per kWh and 5 hours of use per day. For more information, visit www.ftc.gov/energy."  $^{1}$ 

<sup>1</sup>FTC Television labeling rule (18 CFR Part 305, as added by 76 Fed. Reg. 1038 (Jan 6, 2011)).

# LX341C

# Edge LED Commercial Lite Integrated HDTV

# ▶ 65LX341C

65" class (64.53" diagonal)

# 60LX341C

60" class (60.10" diagonal)

# ▶ 55LX341C

55" class (54.64" diagonal)

49" class (48.5" diagonal)

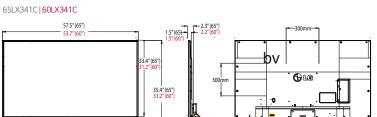




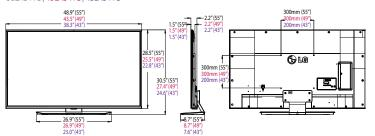
▶ 49LX341C

▶ 43LX341C

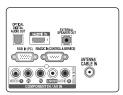
43" class (42.8" diagonal)



### 55LX341C | 49LX341C | 43LX341C



Rear Jack Panel



Side Jack Panel



PANEL	Model	65LX341C	60LX341C	55LX341C	49LX341C	43LX341C			
	Panel Size	65" class (64.53" diagonal)	60" class (60.1" diagonal)	55" class (54.64" diagonal)	49" class (48.5" diagonal)	43" class (42.8"" diagonal)			
	Backlight Type	Edge							
	Resolution	1920 x 1080 (FHD)							
	Brightness	3500	rd/m <sup>2</sup>	330cd/m <sup>2</sup>	300cd/m <sup>2</sup>				
	Dynamic Contrast Ratio	1,000,000:1							
	Contrast Ratio	1400:1	5000:1	1200:1					
	Viewing Angle	178°/178°	176°/176°	178°/178°					
	Response Time	8ms (G to G)		9ms (G to G)					
	Frame Rate	T24	0Hz	60 Hz					
BROAD- CASTING SYSTEM	Analog	NTSC							
	Digital	ATSC/Clear/QAM/VSB							
VIDEO	Triple XD Engine	Yes							
	Dynamic Color Enhancer	Yes							
	Real Cinema 24p	Yes							
	(3:3 pull down)	Yes							
	Aspect Ratio	6 modes (16:9, Just scan, Set by program, 4:3, Zoom, Cinema zoom1)							
AUDIO	Audio Output	10W + 10W							
	Speaker System	2.0 ch							
	Sound Mode	6 modes (Standard, News, Music, Cinema, Sport, Game)							
	Optical Sound Sync	Yes							
	Sound Optimizer	3 modes (Normal, Wall-Mount Type, Stand Type)							
	Clear Voice	Yes							

FEATURES	Model	65LX341C	60LX341C	55LX341C	49LX341C	43LX341C			
	Remote Diagnosis	Yes (Self Diagnosis (USB))							
	HDMI-CEC	Yes (ARC not supported)							
	HTNG-CEC	Yes							
	Menu	PDM only							
	Lock mode	Yes							
	External Speaker Out	Yes (Variable/Fixed, 3.5mm, Stereo, Single ended Type(GND,L+,R+), 1W with $8\Omega$ )							
	RJP Interface	Yes (RS232C,HDMI)							
	RJP Compatibility	Tel	eadapt (RS2320	C), Teleadapt/Guestlink (HDMI CEC)					
	USB	Yes (USB 2.0)							
	USB Auto Play Back	Yes							
	Moving Picture Playback	DIVX HU							
	Picture	JPEG							
	Audio Codec	MP3, AC3, MPEG, AAC,HEAAC, CDDA, LPCM							
	USB Cloning Yes								
	Multi IR Code	Yes							
	Welcome Screen (Splash Image)	Yes							
	Auto Off/Auto Sleep	Yes							
	Motion Eye Care			Yes					
	Kensington Lock	Yes (Stand)							
INTERFACE	HDMI In 1								
	USB (2.0) 1								
		2F In 1							
	AV In Component in	1 (Sharing with Component in)							
	(Y,Pb,Pr) + Audio Digital Audio Out	1							
	(Coaxial / Optical)	1 (Optical)							
	HDMI/HDCP Input	1							
	RGB In	1 (D-sub 15pin) - PC							
	PC Audio Input	1 (Sharing with Component Audio)							
	RS-232C	1 (D-Sub 9pin)							
ACCES- SORIES	Cable		Power o	cord (1.55m, Ang	gle Type)				
POWER	Manual / ESG Manual								
FOWER	Voltage, Hz Typical (Based on			0 ~ 240V, 50/60					
	Energy Star 7.0)	66W	63W	54W	46W	39W			
	Stand-by	0.5W↓							
CABINET	Bezel Color			Black					
	Bezel Width (Left/Right, Upper Bottom)	16.1mm, 15.1mm, 21.8mm	15.1mm, 12.7	7mm, 17.8mm	14.9mm, 12.5	imm, 17.6mm			
	Bezel Width (Left/Right, Upper Bottom	13.6mm, 12.6mm, 19.3mm	13.6mm, 12.6mm, 19.3mm 14.1mm, 10.9mm, 15.3mm		12.6mm, 10.2mm, 15.3mm				
	VESA Compatible		300mm	x 300mm		200x200			
	WxHxD (with stand)	57.5"x35.4"x 11.6"	53.7"x33.2"x 11.6"	48.9"x 30.5" x 8.7"	43.5"x 27.4" x 8.7"	38.3"x24.6"x 7.6"			
	Weight	75.0 lbs	64.6 lbs	46.1 lbs	38.8 lbs	13.6 lbs			
	WxHxD (w/o stand)	57.5"x33.4"x 2.3"	53.7"x31.2"x 2.2"	48.9"x 28.5" x 2.2"	43.5"x 25.5" x 2.2"	38.3"x22.8"x 2.2"			
	Weight	63.5 lbs	53.1 lbs	31.7 lbs	31.7 lbs	10.2 lbs			
	WxHxD (carton)	60.9"x38.2"x 6.3"	6.3"	52.4"x 31.9" x 6.0"	5.6"	41.3"x25.8"x 5.6"			
	Weight	90.4 lbs	76.9 lbs	54.9 lbs	46.3 lbs	15.9 lbs			
CERTIFICA -TION	Safety	UL							
	EMC	FCC							
M/A DDANE	ETC. RoHS, cUL, NOM, Energy Star 7.0								
OTUED	2-Year Limited Warranty Parts/Labor/Backlight   Extended warranty options are also available								





LG Electronics U.S.A., Inc. HE B2B Division 2000 Millbrook Drive Lincolnshire, IL 60069

OTHER UPC

Customer Service: 888.865.3026 www.LGsolutions.com/support

Contact your LG Regional Sales Representative: Channel: 800.897.8871 Hospitality: 800.228.1236 E-mail: info@LGsolutions.com

LG\_SPEC\_LX341C Series\_101524\_PR

All screen images are simulated. Dimensions and weights are approximate. Design, features and specifications subject to change without notice.

7 19192 19690 2 7 19192 19691 9 7 19192 19692 6 7 19192 19693 3 7 19192 19874 6

© Copyright 2015 LG Electronics USA, Inc. All Rights Reserved. "LG Life's Good" is a registered trademark of LG Corp. XD Engine is a registered trademark of LG Electronics, Inc. HealthView and EcoSmart are trademarks of LG Corp. ENERGY STAR is a registered trademark of the U.S. Environmental Protection AgencyDolby and the double Symbol are registered trademarks of Doly Laboratories. SRS and the SRS symbol, Tinsurround XT and WOW are trademarks or registered trademarks of SRS Labs, Inc. VESA is a trademark of Video Electronics Standards Association. All other product and brand names are trademarks or registered trademarks of their respective companies.